

Wall-mounted single-lever basin mixer without pop-up waste

36 860 660

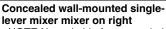


- 190 mm projection
- fixed spout
- circular, air-enriched flow
- hole diameter spout 37 mm
- hole diameter single-lever mixer 57 mm
- rosette for spout Ø 55mm
- rosette for mixer Ø 78mm
- max. flow 5.7 l/min
- lead-free
- This product can help a building to meet requirements of Green Building Rating Systems, e.g. LEED®, BREEAM®, DGNB

Brushed Platinum	36 860 660-06
Chrome	36 860 660-00
Dark Chrome	36 860 660-19
Matte Black	36 860 660-33
Brushed Champagne (22kt Gold)	36 860 660-46
Champagne (22kt Gold)	36 860 660-47
Brushed Chrome	36 860 660-93

Required miscellaneous

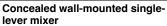
60



•NOTE:Not suitable for concealed installation.Connection by means of angle valves, mounted with screws to back wall.

35 816 970 90

Required miscellaneous







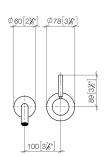
- •min. recess depth 80 mm
- •max. recess depth 95 mm

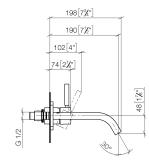


Wall-mounted single-lever basin mixer without pop-up waste

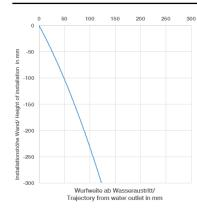
36 860 660

mm [inches]





Flow rate chart

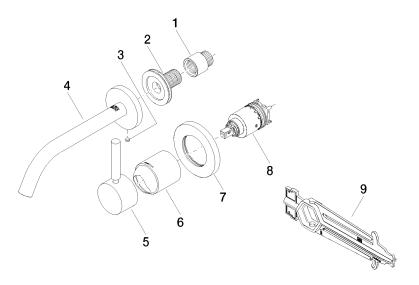






Wall-mounted single-lever basin mixer without pop-up waste

36 860 660




Spare parts list

Item Number	Name	Quantity used	Delivery time
09 24 03 072 10 90	nipple	1	2
90 24 03 280 00 90	nipple	1	2
09 31 11 112 90	pin	1	60
90 28 22 323 00-06	spout	1	10
90 20 66 007 00-06	handle	1	10
09 11 02 288-06	cover	1	10
90 27 62 011 00-06	rosette	1	10
90 15 05 064 01 90	cartridge	1	2
09 30 09 064 90	key	1	2
	90 24 03 280 00 90 09 31 11 112 90 90 28 22 323 00-06 90 20 66 007 00-06 09 11 02 288-06 90 27 62 011 00-06 90 15 05 064 01 90	90 24 03 280 00 90 nipple 09 31 11 112 90 pin 90 28 22 323 00-06 spout 90 20 66 007 00-06 handle 09 11 02 288-06 cover 90 27 62 011 00-06 rosette 90 15 05 064 01 90 cartridge	90 24 03 280 00 90 nipple 1 09 31 11 112 90 pin 1 90 28 22 323 00-06 spout 1 90 20 66 007 00-06 handle 1 09 11 02 288-06 cover 1 90 27 62 011 00-06 rosette 1 90 15 05 064 01 90 cartridge 1



Drybox Wall-mounted single-lever basin mixer Mixer on right/left/or above

#Error



- Dimensions 300 x 300 x 80 mm
- brushed stainless steel cover
- stainless steel casing
- Overflow is part of the scope of delivery.

Required miscellaneous

Required miscellaneous

Extension 20 mm 12 869 970 90 Extension 20 mm 12 870 970 90



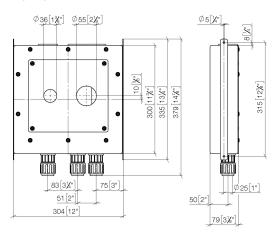




Drybox Wall-mounted single-lever basin mixer Mixer on right/left/or above

#Error

mm [inches]





Concealed wall-mounted single-lever mixer

#Error



- 2x female thread 1/2" connections
- 1x female thread 1/2" outlet for wall spout
- 1x female thread 1/2" outlet
- 2x dust cover
- anti-water packing
- soundproofing
- gauge 100 mm

Required miscellaneous



Drybox Wall-mounted single-lever 39 807 970 90 basin mixer Mixer on right/left/or above

•Overflow is part of the scope of delivery.

Recommended miscellaneous

Extension 20 mm

12 870 970 90



•Can only be combined with exposed trim parts 36 86X 664-FF.

Recommended miscellaneous

Extension 20 mm

12 869 970 90



Can only be combined with exposed trim parts 36 86X SSS-FF.

Recommended miscellaneous

Adapter for reversed water connections

12 880 970 90

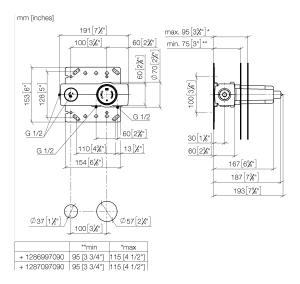


•Not suitable for combining with META PURE (36 86X 664-FF).

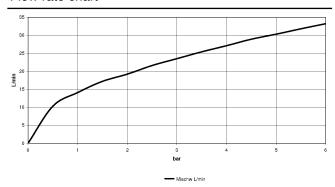


Concealed wall-mounted single-lever mixer

#Error



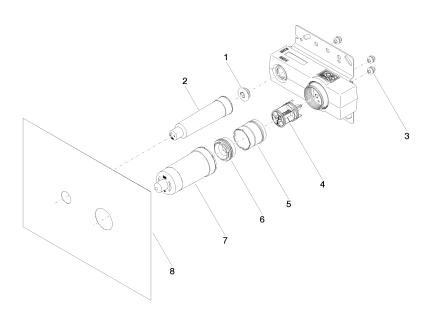
Flow rate chart





Concealed wall-mounted single-lever mixer

#Error



Spare parts list

Item Number	Name	Quantity used	Delivery time
04 31 20 006 00 90	plug	1	2
09 21 02 173 90	сар	1	2
90 23 01 091 00 90	set	3	2
90 31 20 107 00 90	plug	1	2
90 17 01 238 00 90	sleeve	1	2
90 24 04 349 00 90	threaded connector	1	2
09 21 02 176 90	сар	1	60
04 14 03 074 00 90	gasket kit	1	60
	04 31 20 006 00 90 09 21 02 173 90 90 23 01 091 00 90 90 31 20 107 00 90 90 17 01 238 00 90 90 24 04 349 00 90 09 21 02 176 90	04 31 20 006 00 90 plug 09 21 02 173 90 cap 90 23 01 091 00 90 set 90 31 20 107 00 90 plug 90 17 01 238 00 90 sleeve 90 24 04 349 00 90 threaded connector 09 21 02 176 90 cap	04 31 20 006 00 90 plug 1 09 21 02 173 90 cap 1 90 23 01 091 00 90 set 3 90 31 20 107 00 90 plug 1 90 17 01 238 00 90 sleeve 1 90 24 04 349 00 90 threaded connector 1 09 21 02 176 90 cap 1